

Radiological Protection Challenges of Retrieval of Legacy ILW at the Solid Waste Plant B462 RSRL Harwell

Andy Carey

Area Health Physicist / Radiation Protection Adviser

IRPA13 Glasgow, May 2012



1 Overview

- Nuclear licensed site @ Harwell and solid waste plant B462
 - Waste over last 60 years of R+D into nuclear energy
 - Facilities included research and material testing reactors
 - Now focus is POCO and decommissioning wastes
- Legacy Intermediate Level Wastes (ILW)
 - why a challenge ?
- Retrieval of legacy ILW from storage tubes key project
 - Achieve passive state
 - contamination challenges
 - single waste storage tubes
 - multiple waste storage tubes



2 ILW Waste stores


- Originally contained >7000 mild steel cans
- Heterogeneous wastes
 - Damp swabs, activated metals, reactor wastes, industrial sources
- Vertical storage tubes (steel lined in concrete)
- Variety of tube sizes / spacing / arrays
- 75mm steel cover keep dose rates
 45 μSv/h
 - >100 μSv/h if plates removed to facilitate wastes retrievals





3 Waste characteristics

- Mild steel cans as thought of as temporary storage
- Corrosion / failure of cans an issue
- Condition of cans unknown prior to retrieval
 - Intact purely external dose issue
 - Corroded not a problem unless fall apart during recovery
 - Can disintegrated/ debris different grabs, slower recovery, more contam
 - damp + IR + plastics deterioration
 - 5 10 % corroded
- Individual cans varied inventory
 - >1 TBq down to <<1GBq actinide equivalent
 - 100 Gy/h down to <1 mSv/h



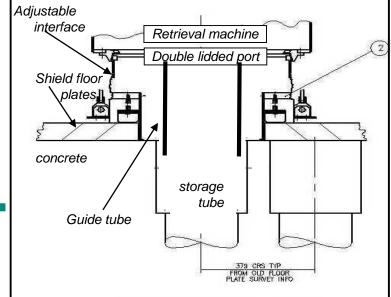


31/07/2015 5

4 Single tube interfacing (RM1)

- Over 1000 cans retrieved to date from 300 tubes
- Substantial shielding + ventilated containment + single tube access
- Machine dismantled ("split") to move from tube to tube
- Top of machine, bottom of machine and top of adjustable storage tube interface linked by double lidded (DL) ports
- DL ports need help if significant debris/contam
 - DL port protectors
- No DL port to storage tube, also needs assistance for contamination control
 - guide tube @ tube interface







5 Single tube access – contam challenges

- DL Ports (normally) cleaned by simple RPE + damp wipes
- Internal of adjustable storage tube interface - decontam within containment unit
 - Up to few 100 Bq/cm 2 β , little/no α
- Occasionally wastes have provided additional challenges during retrieval
 - Protection failure and/or fine high activity dust
 - > 10,000 Bq/cm² β, few mSv/h γ, > 50 mSv/h β/γ at "split"
 - Re-assemble + undertake remote decontam
 - Sacrificial β/γ monitor check prior to split – confirmed success of remote cleaning – now routine for debris
 - Non-residue tape improved decontam of floor








31/07/2015 7

6 Multiple tube access (RM2)

- Shielded containment with improvements on RM1:
 - Access to 20 tubes per build
 - 64 arrays, 6500 cans
 - Grabs + tools held in-box
- Contam control improvements:
 - Peelable floor seal
 - Vortex debris removal
 - ventilated "guide tube"
 - No waste traverse on grab
 - In-box monitoring equipment (dose rate and smear monitors)
- 9 arrays completed to date none without debris

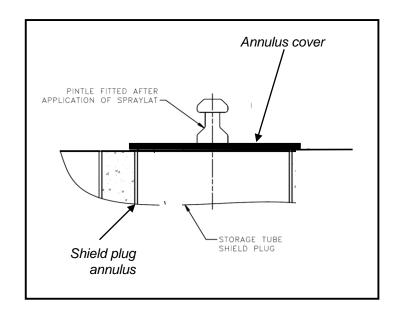






7 Multiple tube contam challenges

- End of each array still requires inbox decontam (vacuum, tacky rags, damp wipes) using MSMs
- modular containment + RPE to remove peelable layer and decontaminate floor.
 - Normally few 100 Bq/cm² β, little/no α
- Ongoing improvements
 - MSM decontamination techniques
 - Plastic covers for shield plug annulus
 - Contam being pushed into gaps -10s mSv/h β/γ
 - Not identifiable by in-box smears and rad checks





8 Summary

- Corroded ILW wastes provides a varied radiological challenge
- Large shielded retrieval machines + ventilated containment boxes, adequately deal with 'big' exposures
- Simple controls applied to maintain doses ALARP + maintain operational efficiency
 - Use of simple plastic covers for double lidded ports
 - "Gaffa" tape to protect difficult surfaces to decontaminate (such as bare concrete)
 - Plastic discs to protect gaps around a shield plug
- Thank you for your attention, any questions?



31/07/2015 10